

ENGINEERING ADMISSIONS ASSESSMENT (ENGAA)

Content Specification

For assessment in 2021

Changes for 2021

The following specification topic has been modified for clarification.

The clarification is shown in bold below.

- AP7.8 Be able to identify nodes and antinodes.
 - a. Know and understand that the distance between adjacent nodes, or between adjacent antinodes, is equal to half a wavelength.
 - b. Know and understand whether a node or an antinode is formed at the end of a stationary wave in closed and open pipes and in stretched strings.

Overview

The purpose of the Engineering Admissions Assessment is to determine a candidate's potential to achieve in an academically demanding undergraduate degree course. Questions draw upon a candidate's ability to use and apply their scientific and mathematical knowledge. The assessment is designed to be challenging in order to differentiate effectively between able applicants, including those who might have achieved the highest possible grades in school examinations.

Format

- **Section 1**: A 60-minute assessment, consisting of 40 multiple-choice questions. This section is in two parts:
 - Part A Mathematics and Physics (20 questions)
 - Part B Advanced Mathematics and Advanced Physics (20 questions).

It is strongly recommended candidates spend 30 minutes on Part A and 30 minutes on Part B. Results for each part will be reported separately.

Candidates will require a soft (HB) pencil for this section, and will be issued with a separate answer sheet on which to indicate their answers.

Calculators may NOT be used in Section 1.

Section 2: A 60-minute assessment, consisting of 20 multiple-choice questions assessing Advanced Physics.

Candidates will require a soft (HB) pencil for this section, and will be issued with an answer sheet on which to indicate their answers.

Calculators may NOT be used in Section 2.

Example questions for Section 1 and Section 2 are given in Appendix 2.

Content

Section 1

The questions in Section 1 Part A (Mathematics and Physics) will draw upon the topics listed as Mathematics (labelled 'M') and Physics (labelled 'P') in Appendix 1.

The questions in Section 1 Part B (Advanced Mathematics and Advanced Physics) will draw upon the topics listed as Advanced Mathematics (labelled 'AM') and Advanced Physics (labelled 'AP') in Appendix 1. Section 1 Part B will also assume knowledge of all content in Section 1 Part A.

Section 2

The questions in Section 2 will draw upon the topics listed as Advanced Mathematics (labelled 'AM') and Advanced Physics (labelled 'AP') in Appendix 1. Section 2 will also assume knowledge of the topics listed as Mathematics (labelled 'M') and Physics (labelled 'P') in Appendix 1.

Candidates are expected to apply conceptual knowledge from Appendix 1 to deconstruct and solve problems in physics. Some questions involve the straightforward application of this knowledge, but others require more creative thinking, problem solving, and the application of principles in less familiar contexts.

Scoring

In Section 1, each correct answer will score 1 mark. No marks are deducted for incorrect answers. Results for Part A and Part B will be reported **separately**.

In Section 2, each correct answer will score 1 mark. No marks are deducted for incorrect answers.

Scientific Quantities and Units

Throughout this specification, it should be assumed that, where mention is made of a particular quantity, knowledge of the SI unit of that quantity is also expected (including the relationship of the unit to other SI units through the equations linking their quantities).

Candidates will be expected to be familiar with the following SI prefixes when used in connection with any SI unit:

nano-	10 ⁻⁹
micro-	10 ⁻⁶
milli-	10 ⁻³
centi-	10 ⁻²
deci-	10 ⁻¹
kilo-	10 ³
mega-	10 ⁶
giga-	10 ⁹

Candidates are expected to be familiar with the use of negative indices in units, for example $m s^{-1}$ for velocity.

APPENDIX 1: KNOWLEDGE ASSUMED IN SECTION 1 AND 2

The following material outlines the scientific and mathematical knowledge that the Engineering Admissions Assessment questions can draw upon.

Mathematics Physics Advanced Mathematics Advanced Physics (topics labelled 'M') (topics labelled 'P') (topics labelled 'AM') (topics labelled 'AP')

MATHEMATICS

M1. Units

M1.1 Use standard units of mass, length, time, money and other measures.

Use compound units such as speed, rates of pay, unit pricing, density and pressure, including using decimal quantities where appropriate.

M1.2 Change freely between related standard units (e.g. time, length, area, volume/capacity, mass) and compound units (e.g. speed, rates of pay, prices, density, pressure) in numerical and algebraic contexts.

M2. Number

M2.1 Order positive and negative integers, decimals and fractions.

Understand and use the symbols: = , \neq , < , > , \leq , \geq .

M2.2 Apply the four operations (addition, subtraction, multiplication and division) to integers, decimals, simple fractions (proper and improper) and mixed numbers – any of which could be positive and negative.

Understand and use place value.

- M2.3 Use the concepts and vocabulary of prime numbers, factors (divisors), multiples, common factors, common multiples, highest common factor, lowest common multiple, and prime factorisation (including use of product notation and the unique factorisation theorem).
- M2.4 Recognise and use relationships between operations, including inverse operations.

Use cancellation to simplify calculations and expressions.

Understand and use the convention for priority of operations, including brackets, powers, roots and reciprocals.

- M2.5 Apply systematic listing strategies. (For instance, if there are *m* ways of doing one task and for each of these tasks there are *n* ways of doing another task, then the total number of ways the two tasks can be done in order is $m \times n$ ways.)
- M2.6 Use and understand the terms: *square*, *positive* and *negative square root*, *cube* and *cube root*.
- M2.7 Use index laws to simplify numerical expressions, and for multiplication and division of integer, fractional and negative powers.
- M2.8 Interpret, order and calculate with numbers written in standard index form (standard form); numbers are written in standard form as $a \times 10^n$, where $1 \le a < 10$ and *n* is an integer.
- M2.9 Convert between terminating decimals, percentages and fractions. Convert between recurring decimals and their corresponding fractions.
- M2.10 Use fractions, decimals and percentages interchangeably in calculations. Understand equivalent fractions.

- M2.11 Calculate exactly with fractions, surds and multiples of π . Simplify surd expressions involving squares, e.g. $\sqrt{12} = \sqrt{4 \times 3} = \sqrt{4}\sqrt{3} = 2\sqrt{3}$, and rationalise denominators; for example, candidates could be asked to rationalise expressions such as: $\frac{3}{\sqrt{7}}$, $\frac{5}{3+2\sqrt{5}}$, $\frac{7}{2-\sqrt{3}}$, $\frac{3}{\sqrt{5}-\sqrt{2}}$.
- M2.12 Calculate with upper and lower bounds, and use in contextual problems.
- M2.13 Round numbers and measures to an appropriate degree of accuracy, e.g. to a specified number of decimal places or significant figures.

Use inequality notation to specify simple error intervals due to truncation or rounding.

M2.14 Use approximation to produce estimates of calculations, including expressions involving π or surds.

M3. Ratio and proportion

- M3.1 Understand and use scale factors, scale diagrams and maps.
- M3.2 Express a quantity as a fraction of another, where the fraction is less than 1 or greater than 1.
- M3.3 Understand and use ratio notation.
- M3.4 Divide a given quantity into two (or more) parts in a given *part*: *part* ratio. Express the division of a quantity into two parts as a ratio.
- M3.5 Apply ratio to real contexts and problems, such as those involving conversion, comparison, scaling, mixing and concentrations.

Express a multiplicative relationship between two quantities as a ratio or a fraction.

M3.6 Understand and use proportion.

Relate ratios to fractions and to linear functions.

- M3.7 Identify and work with fractions in ratio problems.
- M3.8 Define percentage as 'number of parts per hundred'.

Interpret percentages and percentage changes as a fraction or a decimal, and interpret these multiplicatively.

Express one quantity as a percentage of another.

Compare two quantities using percentages.

Work with percentages greater than 100%.

Solve problems involving percentage change, including percentage increase/decrease, original value problems and simple interest calculations.

M3.9 Understand and use direct and inverse proportion, including algebraic representations. Recognise and interpret graphs that illustrate direct and inverse proportion.

Set up, use and interpret equations to solve problems involving direct and inverse proportion (including questions involving integer and fractional powers).

Understand that x is inversely proportional to y is equivalent to x is proportional to $\frac{1}{x}$.

M3.10 Compare lengths, areas and volumes using ratio notation.Understand and make links to similarity (including trigonometric ratios) and scale factors.

M3.11 Set up, solve and interpret the answers in growth and decay problems, including compound interest, and work with general iterative processes.

M4. Algebra

- M4.1 Understand, use and interpret algebraic notation; for instance: ab in place of $a \times b$; 3y in place of y+y+y and $3 \times y$; a^2 in place of $a \times a$; a^3 in place of $a \times a \times a$; a^2b in place of $a \times a \times b$; $\frac{a}{b}$ in place of $a \div b$.
- M4.2 Use index laws in algebra for multiplication and division of integer, fractional, and negative powers.
- M4.3 Substitute numerical values into formulae and expressions, including scientific formulae.

Understand and use the concepts and vocabulary: *expressions*, *equations*, *formulae*, *identities*, *inequalities*, *terms* and *factors*.

- M4.4 Collect like terms, multiply a single term over a bracket, take out common factors, and expand products of two or more binomials.
- M4.5 Factorise quadratic expressions of the form $x^2 + bx + c$, including the difference of two squares.

Factorise quadratic expressions of the form $ax^2 + bx + c$, including the difference of two squares.

- M4.6 Simplify expressions involving sums, products and powers, including the laws of indices.
 Simplify rational expressions by cancelling, or factorising and cancelling.
 Use the four rules on algebraic rational expressions.
- M4.7 Rearrange formulae to change the subject.
- M4.8 Understand the difference between an equation and an identity.

Argue mathematically to show that algebraic expressions are equivalent.

- M4.9 Work with coordinates in all four quadrants.
- M4.10 Identify and interpret gradients and intercepts of linear functions (y = mx + c) graphically and algebraically.

Identify pairs of parallel lines and identify pairs of perpendicular lines, including the relationships between gradients.

Find the equation of the line through two given points, or through one point with a given gradient.

M4.11 Identify and interpret roots, intercepts and turning points of quadratic functions graphically.

Deduce roots algebraically, and turning points by completing the square.

- M4.12 Recognise, sketch and interpret graphs of:
 - a. linear functions
 - b. quadratic functions
 - c. simple cubic functions
 - d. the reciprocal function: $y = \frac{1}{x}$ with $x \neq 0$
 - e. the exponential function: $y = k^x$ for positive values of k
 - f. trigonometric functions (with arguments in degrees): $y = \sin x$, $y = \cos x$, $y = \tan x$ for angles of any size
- M4.13 Interpret graphs (including reciprocal graphs and exponential graphs) and graphs of non-standard functions in real contexts to find approximate solutions to problems, such as simple kinematic problems involving distance, speed and acceleration.
- M4.14 Calculate or estimate gradients of graphs and areas under graphs (including quadratic and other non-linear graphs), and interpret results in cases such as distance–time graphs, speed–time graphs and graphs in financial contexts.
- M4.15 Set up and solve, both algebraically and graphically, simple equations including simultaneous equations involving two unknowns; this may include one linear and one quadratic equation.

Solve two simultaneous equations in two variables (linear/linear or linear/quadratic) algebraically.

Find approximate solutions using a graph.

Translate simple situations or procedures into algebraic expressions or formulae; for example, derive an equation (or two simultaneous equations), solve the equation(s) and interpret the solution.

M4.16 Solve quadratic equations (including those that require rearrangement) algebraically by factorising, by completing the square, and by using the quadratic formula.

Know the quadratic formula:
$$x = \frac{-b \pm \sqrt{b^2 - 4ac}}{2a}$$

Find approximate solutions of quadratic equations using a graph.

M4.17 Solve linear inequalities in one or two variables.

Represent the solution set on a number line, or on a graph, or in words.

- M4.18 Generate terms of a sequence using term-to-term or position-to-term rules.
- M4.19 Deduce expressions to calculate the n^{th} term of linear or quadratic sequences.

M5. Geometry

- M5.1 Use conventional terms and notation: points, lines, line segments, vertices, edges, planes, parallel lines, perpendicular lines, right angles, subtended angles, polygons, regular polygons and polygons with reflection and/or rotational symmetries.
- M5.2 Recall and use the properties of angles at a point, angles on a straight line, perpendicular lines and opposite angles at a vertex.

Understand and use the angle properties of parallel lines, intersecting lines, triangles and quadrilaterals.

Calculate and use the sum of the interior angles, and the sum of the exterior angles, of polygons.

M5.3 Derive and apply the properties and definitions of special types of quadrilaterals, including square, rectangle, parallelogram, trapezium, kite and rhombus.

Derive and apply the properties and definitions of various types of triangle and other plane figures using appropriate language.

- M5.4 Understand and use the basic congruence criteria for triangles (SSS, SAS, ASA, RHS).
- M5.5 Apply angle facts, triangle congruence, similarity, and properties of quadrilaterals to results about angles and sides.
- M5.6 Identify, describe and construct congruent and similar shapes, including on coordinate axes, by considering rotation, reflection, translation and enlargement (including fractional and negative scale factors).

Describe the changes and invariance achieved by combinations of rotations, reflections and translations.

Describe translations as 2-dimensional vectors.

M5.7 Know and use the formula for Pythagoras' theorem: $a^2 + b^2 = c^2$

Use Pythagoras' theorem in both 2 and 3 dimensions.

- M5.8 Identify and use conventional circle terms: *centre*, *radius*, *chord*, *diameter*, *circumference*, *tangent*, *arc*, *sector* and *segment* (including the use of the terms *minor* and *major* for arcs, sectors and segments).
- M5.9 Apply the standard circle theorems concerning angles, radii, tangents and chords, and use them to prove related results:
 - a. angle subtended at the centre is twice the angle subtended at the circumference
 - b. angle in a semicircle is 90°
 - c. angles in the same segment are equal
 - d. angle between a tangent and a chord (alternate segment theorem)
 - e. angle between a radius and a tangent is 90°
 - f. properties of cyclic quadrilaterals
- M5.10 Solve geometrical problems on 2-dimensional coordinate axes.
- M5.11 Know the terminology *faces*, *surfaces*, *edges* and *vertices* when applied to cubes, cuboids, prisms, cylinders, pyramids, cones, spheres and hemispheres.

- M5.12 Interpret plans and elevations of 3-dimensional shapes.
- M5.13 Use and interpret maps and scale drawings. Understand and use three-figure bearings.
- M5.14 Know and apply formulae to calculate:
 - a. the area of triangles, parallelograms, trapezia
 - b. the volume of cuboids and other right prisms.
- M5.15 Know the formulae:
 - a. circumference of a circle = $2\pi r = \pi d$
 - b. area of a circle = πr^2
 - c. volume of a right circular cylinder = $\pi r^2 h$

Formulae relating to spheres, pyramids and cones will be given if needed.

Use formulae to calculate:

- a. perimeters of 2-dimensional shapes, including circles
- b. areas of circles and composite shapes
- c. surface area and volume of spheres, pyramids, cones and composite solids
- M5.16 Calculate arc lengths, angles and areas of sectors of circles.
- M5.17 Apply the concepts of congruence and similarity in simple figures, including the relationships between lengths, areas and volumes.
- M5.18 Know and use the trigonometric ratios:

 $\sin\theta = \frac{\text{opposite}}{\text{hypotenuse}}$ $\cos\theta = \frac{\text{adjacent}}{\text{hypotenuse}}$ $\tan\theta = \frac{\text{opposite}}{\text{adjacent}}$

Apply these to find angles and lengths in right-angled triangles and, where possible, general triangles in 2- and 3-dimensional figures.

Know the exact values of $\sin\theta$ and $\cos\theta$ for $\theta = 0^{\circ}$, 30°, 45°, 60°, 90°.

Know the exact values of $\tan \theta$ for $\theta = 0^{\circ}$, 30°, 45°, 60°.

Candidates are not expected to recall or use the sine or cosine rules.

M5.19 Apply addition and subtraction of vectors, multiplication of vectors by a scalar, and diagrammatic and column representations of vectors.

Use vectors to construct geometric arguments and proofs.

M6. Statistics

- M6.1 Interpret and construct tables, charts and diagrams, including:
 - a. two-way tables, frequency tables, bar charts, pie charts and pictograms for categorical data
 - b. vertical line charts for ungrouped discrete numerical data
 - c. tables and line graphs for time series data

Know the appropriate use of each of these representations.

- M6.2 Interpret and construct diagrams for grouped discrete data and continuous data:
 - a. histograms with equal and unequal class intervals
 - b. cumulative frequency graphs

Know the appropriate use of each of these diagrams.

Understand and use the term *frequency density*.

M6.3 Calculate the *mean*, *mode*, *median* and *range* for ungrouped data.

Find the modal class; calculate estimates of the range, mean and median for grouped data, and understand why these are estimates.

Describe a population using statistics.

Make simple comparisons.

Compare data sets using like-for-like summary values.

Understand the advantages and disadvantages of summary values.

Calculate estimates of mean, median, mode, range, quartiles and interquartile range from graphical representation of grouped data.

Use the median and interquartile range to compare distributions.

M6.4 Use and interpret scatter graphs of bivariate data.

Recognise correlation, and know that it does not indicate causation.

Draw estimated lines of best fit.

Interpolate and extrapolate apparent trends whilst knowing the dangers of so doing.

M7. Probability

- M7.1 Analyse the frequency of outcomes of probability experiments using tables and frequency trees.
- M7.2 Apply ideas of randomness, fairness and equally likely events to calculate expected outcomes of multiple future experiments.

Understand that if an experiment is repeated, the outcome may be different.

M7.3 Relate relative expected frequencies to theoretical probability, using appropriate language and the '0 to 1' probability scale.

M7.4 Apply the property that the probabilities of an exhaustive set of outcomes sum to one.

Apply the property that the probabilities of an exhaustive set of mutually exclusive events sum to one.

- M7.5 Enumerate sets and combinations of sets systematically, using tables, grids, Venn diagrams and tree diagrams. Candidates are not expected to know formal set theory notation.
- M7.6 Construct theoretical possibility spaces for single and combined experiments with equally likely outcomes, and use these to calculate theoretical probabilities.
- M7.7 Know when to add or multiply two probabilities, and understand conditional probability.

Calculate and interpret conditional probabilities through representation using expected frequencies with two-way tables, tree diagrams and Venn diagrams.

Understand the use of tree diagrams to represent outcomes of combined events:

- a. when the probabilities are independent of the previous outcome
- b. when the probabilities are dependent on the previous outcome.

PHYSICS

P1. Electricity

- P1.1 Electrostatics:
 - a. Know and understand that insulators can be charged by friction.
 - b. Know and understand that charging is caused by gain or loss of electrons.
 - c. Know and understand that like charges repel and unlike charges attract.
 - d. Understand applications and hazards associated with electrostatics, including the role of earthing.
- P1.2 Electric circuits:
 - a. Know and recognise the basic circuit symbols and diagrams, including: cell, battery, light source, resistor, variable resistor, ammeter, voltmeter, switch, diode.
 - b. Understand the difference between alternating current (ac) and direct current (dc).
 - c. Understand the difference between conductors and insulators, and recall examples of each type.

d. Know and be able to apply: current = $\frac{\text{charge}}{\text{time}}$, $I = \frac{Q}{t}$

- e. Know and understand the use of voltmeters and ammeters.
- f. Know and be able to apply: resistance = $\frac{\text{voltage}}{\text{current}}$, $R = \frac{V}{I}$
- g. Recall and interpret V-I graphs for a fixed resistor and a filament lamp.
- h. Know the properties of NTC (negative temperature coefficient) thermistors, LDRs (light-dependent resistors) and ideal diodes.
- i. Know and understand the current and voltage rules for series and parallel circuits.
- j. Calculate the total resistance for resistor combinations in series.
- k. Understand that the total resistance of a parallel combination is less than that of any individual resistor.

I. Know and be able to apply: voltage = $\frac{\text{energy}}{\text{charge}}$, $V = \frac{E}{Q}$

m. Know and be able to apply: power = current × voltage, $P = IV = I^2 R$

n. Know and be able to apply: energy transfer = power \times time, E = VIt

P2. Magnetism

- P2.1 Properties of magnets:
 - a. Know and be able to use the terms *north pole*, *south pole*, *attraction* and *repulsion*.
 - b. Know the magnetic field pattern around a bar magnet (including direction).
 - c. Understand the difference between soft and hard magnetic materials (e.g. iron and steel).
 - d. Qualitatively understand induced magnetism.
- P2.2 Magnetic field due to an electric current:
 - a. Know and understand the magnetic effect of a current.
 - b. Know the magnetic field patterns around current-carrying wires (including direction) for straight wires and coils/solenoids.
 - c. Know and understand the factors affecting magnetic field strength around a wire.
 - d. Understand the difference between permanent magnets and electromagnets.
- P2.3 The motor effect:
 - a. Know that a wire carrying a current in a magnetic field can experience a force.
 - b. Know the factors affecting the direction of a force on a wire in a magnetic field (including the left-hand rule).
 - c. Know the factors affecting the magnitude of the force on a wire in a magnetic field.
 - d. Know and be able to apply F=BIL for a straight wire at right angles to a uniform magnetic field.
 - e. Know and understand the construction and operation of a dc motor, including factors affecting the magnitude of the force produced.
 - f. Understand applications of electromagnets.
- P2.4 Electromagnetic induction:
 - a. Know and understand that a voltage is induced when a wire cuts magnetic field lines, or when a magnetic field changes.
 - b. Know the factors affecting the magnitude of an induced voltage.
 - c. Know the factors affecting the direction of an induced voltage.
 - d. Understand the operation of an ac generator, including factors affecting the output voltage.
 - e. Interpret the graphical representation of the output voltage of a simple ac generator.
 - f. Understand applications of electromagnetic induction.

P2.5 Transformers:

- a. Know and understand the terms step-up transformer and step-down transformer.
- b. Know and use the relationship between the number of turns on the primary and

secondary coils, and the voltage ratio: $\frac{V_p}{V_s} = \frac{n_p}{n_s}$

- c. Know that a consequence of 100% efficiency is total transfer of electrical power, and that this gives rise to the following relationship: $V_pI_p = V_sI_s$. Know and use this relationship to solve problems.
- d. Understand power transmission, including calculating losses during transmission and the need for high voltage.

P3. Mechanics

- P3.1 Kinematics:
 - a. Know and understand the difference between scalar and vector quantities.
 - b. Know and understand the difference between distance and displacement and between speed and velocity.

c. Know and be able to apply: speed = $\frac{\text{distance}}{\text{time}}$,

velocity =
$$\frac{\text{change in displacement}}{\text{time}}$$

- d. Know and be able to apply: acceleration = $\frac{\text{change in velocity}}{\text{time}}$
- e. Interpret distance-time, displacement-time, speed-time and velocity-time graphs.
- f. Perform calculations using gradients and areas under graphs.
- g. Know and be able to apply: average speed = $\frac{\text{total distance}}{\text{total time}}$
- h. Know and be able to apply the equation of motion: $v^2 u^2 = 2as$

P3.2 Forces:

- a. Understand that there are different types of force, including weight, normal contact, drag (including air resistance), friction, magnetic, electrostatic, thrust, upthrust, lift and tension.
- b. Know and understand the factors that can affect the magnitude and direction of the forces in 3.2a.
- c. Draw and interpret force diagrams.
- d. Qualitatively understand resultant force, with calculations in one dimension.

- P3.3 Force and extension:
 - a. Interpret force-extension graphs.
 - b. Understand elastic and inelastic extension, and elastic limits.
 - c. Know and be able to apply Hooke's law (F = kx), and understand the meaning of the limit of proportionality.
 - d. Understand energy stored in a stretched spring as: $E = \frac{1}{2}Fx = \frac{1}{2}kx^2$
- P3.4 Newton's laws:
 - a. Know and understand Newton's first law as: 'a body will remain at rest or in a state of uniform motion in a straight line unless acted on by a resultant external force'.
 - b. Understand mass as a property that resists change in motion (inertia).
 - c. Know and understand Newton's second law as: force = mass \times acceleration
 - d. Know and understand Newton's third law as: 'if body A exerts a force on body B then body B exerts an equal and opposite force of the same type on body A'.
- P3.5 Mass and weight:
 - a. Know and understand the difference between mass and weight.
 - b. Know and be able to apply gravitational field strength, *g*, approximated as 10 N kg⁻¹ on Earth.
 - c. Know and be able to apply the relationship between mass and weight: w = mg
 - d. Understand free-fall acceleration.
 - e. Know the factors affecting air resistance.
 - f. Understand terminal velocity and the forces involved.

P3.6 Momentum:

- a. Know and be able to apply: momentum = mass \times velocity, p = mv
- b. Know and be able to use the law of conservation of momentum in calculations in one dimension.
- c. Know and be able to apply: force = rate of change of momentum

P3.7 Energy:

- a. Know and be able to apply: work = force × distance moved (in direction of force)
- b. Understand work done as a transfer of energy.
- c. Know and be able to apply: gravitational potential energy = mgh, where *h* is the difference in height of the object.
- d. Know and be able to apply: kinetic energy = $\frac{1}{2}mv^2$
- e. Know and be able to apply: power = $\frac{\text{energy transfer}}{r}$
- f. Know and be able to use in calculations the law of conservation of energy.
- g. Understand the concepts of useful energy and wasted energy.
- h. Know and be able to apply: percentage efficiency = $\frac{\text{useful output}}{\text{total input}} \times 100$

P4. Thermal physics

- P4.1 Conduction:
 - a. Know and understand thermal conductors and insulators, with examples.
 - b. Know and be able to apply factors affecting rate of conduction.

P4.2 Convection:

- a. Understand and be able to apply the effect of temperature on density of fluid.
- b. Understand and be able to apply fluid flow caused by differences in density.

P4.3 Thermal radiation:

- a. Understand thermal radiation as electromagnetic waves in the infrared region.
- b. Know and be able to apply absorption and emission of radiation.
- c. Know and be able to apply factors affecting rate of absorption and emission of thermal radiation.
- P4.4 Heat capacity:
 - a. Understand the effect of energy transferred to or from an object on its temperature.
 - b. Know and be able to apply: specific heat capacity = $\frac{\text{thermal energy}}{\text{mass} \times \text{temperature change}}$ where temperature is measured in °C and specific heat capacity, *c*, is measured in J kg⁻¹ °C⁻¹.

P5. Matter

- P5.1 States of matter:
 - a. Know the characteristic properties of solids, liquids and gases.
 - b. Know and be able to apply particle models of solids, liquids and gases.
 - c. Know and be able to explain properties of solids, liquids and gases in terms of particle motion and the forces and distances between the particles.
- P5.2 Ideal gases:
 - a. Be able to explain pressure and temperature in terms of the behaviour of particles.
 - b. Understand and be able to apply the effect of pressure (P) on gas volume (V) at constant temperature, i.e. PV = constant.
- P5.3 State changes:
 - a. Understand the terms melting point and boiling point.
 - b. Know and understand the terms *latent heat of fusion* and *latent heat of vaporisation*.
 - c. Know and be able to apply specific latent heat calculations.
- P5.4 Density:
 - a. Know and be able to apply: density = $\frac{\text{mass}}{\text{volume}}$, $\rho = \frac{m}{V}$
 - b. Understand the experimental determination of densities.
 - c. Be able to compare the densities of solids, liquids and gases.
- P5.5 Pressure:
 - a. Know and be able to apply: pressure = $\frac{\text{force}}{\text{area}}$
 - b. Know and be able to apply: hydrostatic pressure = $h\rho g$, where *h* is the height, or depth, of the liquid.

P6. Waves

- P6.1 Wave properties:
 - a. Understand the transfer of energy without net movement of matter.
 - b. Know and understand transverse and longitudinal waves.
 - c. Know and understand the terms: *peak*, *trough*, *compression* and *rarefaction*.
 - d. Recall examples of waves, including electromagnetic waves and sound.
 - e. Know and be able to use the terms: *amplitude*, *wavelength*, *frequency* and *period*.

f. Know and be able to apply: frequency =
$$\frac{1}{\text{period}}$$
, $f = \frac{1}{T}$

- g. Know and be able to apply: wave speed = $\frac{\text{distance}}{\text{time}}$
- h. Know and be able to apply: wave speed = frequency × wavelength, $v = f\lambda$

P6.2 Wave behaviour:

- a. Know and understand reflection at a surface.
- b. Know and understand refraction at a boundary.
- c. Know and understand the effect of reflection and refraction on the speed, frequency, wavelength and direction of waves.
- d. Know and understand the analogy of reflection and refraction of light with that of water waves.
- e. Know and understand the Doppler effect.

P6.3 Optics:

- a. Draw and interpret ray diagrams to describe reflection in plane mirrors.
- b. Know and be able to apply: angle of incidence = angle of reflection
- c. Draw and interpret ray diagrams for refraction at a planar boundary.
- d. Know and be able to interpret angle of incidence and angle of refraction.
- e. Know and understand the effect of refraction on wave direction (away from or towards the normal) and speed (increasing or decreasing).

P6.4 Sound waves:

- a. Understand the production of sound waves by a vibrating source.
- b. Understand the need for a medium.
- c. Understand qualitatively the relation of loudness to amplitude and pitch to frequency.
- d. Know and understand longitudinal waves.
- e. Understand that reflection causes echoes.
- f. Recall that the range of human hearing is 20 Hz to 20 kHz.
- g. Know and understand ultrasound and its uses (sonar and medical scanning).

- P6.5 Electromagnetic spectrum:
 - a. Know and understand the nature and properties of electromagnetic waves (they are transverse waves and travel at the speed of light in a vacuum).
 - b. Recall the component parts of the spectrum (radio waves, microwaves, IR, visible light, UV, X-rays, gamma).
 - c. Understand the distinction of the component parts by different wavelengths and/or frequencies.
 - d. Recall the order of the component parts by wavelength and/or frequency.
 - e. Understand applications and hazards of the component parts of the electromagnetic spectrum.

P7. Radioactivity

- P7.1 Atomic structure:
 - a. Understand the atom in terms of protons, neutrons and electrons.
 - b. Know and be able to apply the nuclear model of atomic structure.
 - c. Know the relative charges and masses of protons, neutrons and electrons.
 - d. Understand and be able to use the terms *atomic number* and *mass number*.
 - e. Know and understand the term *isotope*.
 - f. Know and understand the term *nuclide*, and use nuclide notation.
 - g. Understand that ionisation is caused by the gain/loss of electrons.

P7.2 Radioactive decay:

- a. Know and understand that emissions arise from an unstable nucleus.
- b. Know and understand the random nature of emissions.
- c. Know and understand the differences between alpha, beta and gamma emission.
- d. Know and understand the nature of alpha and beta particles, and gamma radiation.
- e. Be able to use and interpret nuclear equations.
- f. Know the effect of decay on atomic number and mass number.

P7.3 Ionising radiation:

- a. Know the relative penetrating abilities of alpha, beta and gamma radiation.
- b. Know the relative ionising abilities of alpha, beta and gamma radiation.
- c. Understand qualitatively the deflection of alpha, beta and gamma radiation in electric or magnetic fields.
- d. Know and appreciate the existence of background radiation.
- e. Understand the applications and hazards of ionising radiation.

P7.4 Half-life:

- a. Be able to interpret graphical representations of radioactive decay (including consideration of decay products).
- b. Understand the meaning of the term *half-life*.
- c. Understand and be able to apply half-life calculations.

ADVANCED MATHEMATICS

AM1. Algebra and functions

- AM1.1 Laws of indices for all rational exponents.
- AM1.2 Use and manipulation of surds.

Simplifying expressions that contain surds, including rationalising the denominator.

For example: simplifying $\frac{\sqrt{5}}{3+2\sqrt{5}}$ and $\frac{3}{\sqrt{7}-2\sqrt{3}}$

- AM1.3 Quadratic functions and their graphs; the discriminant of a quadratic function; completing the square; solution of quadratic equations.
- AM1.4 Simultaneous equations: analytical solution by substitution, e.g. of one linear and one quadratic equation.
- AM1.5 Solution of linear and quadratic inequalities.
- AM1.6 Algebraic manipulation of polynomials, including:
 - a. expanding brackets and collecting like terms
 - b. factorisation and simple algebraic division (by a linear polynomial, including those of the form ax + b, and by quadratics, including those of the form $ax^2 + bx + c$)
 - c. use of the Factor Theorem and the Remainder Theorem
- AM1.7 Qualitative understanding that a function is a many-to-one (or sometimes just a one-toone) mapping.

Familiarity with the properties of common functions, including $f(x) = \sqrt{x}$ (which always means the 'positive square root') and f(x) = |x|.

AM2. Sequences and series

- AM2.1 Sequences, including those given by a formula for the n^{th} term and those generated by a simple recurrence relation of the form $x_{n+1} = f(x_n)$
- AM2.2 Arithmetic series, including the formula for the sum of the first *n* natural numbers.
- AM2.3 The sum of a finite geometric series.

The sum to infinity of a convergent geometric series, including the use of |r| < 1

AM2.4 Binomial expansion of $(1 + x)^n$ for positive integer *n*, and for expressions of the form $(a + f(x))^n$ for positive integer *n* and simple f(x).

```
The notations n! and \binom{n}{r}.
```

AM3. Coordinate geometry in the (x, y)-plane

AM3.1 Equation of a straight line, including:

$$a. \quad y-y_1=m(x-x_1)$$

b. ax + by + c = 0

Conditions for two straight lines to be parallel or perpendicular to each other. Finding equations of straight lines given information in various forms.

AM3.2 Coordinate geometry of the circle, using the equation of a circle in the forms:

a.
$$(x-a)^2 + (y-b)^2 = r^2$$

b. $x^2 + y^2 + cx + dy + e = 0$

- AM3.3 Use of the following circle properties:
 - a. The perpendicular from the centre to a chord bisects the chord.
 - b. The tangent at any point on a circle is perpendicular to the radius at that point.
 - c. The angle subtended by an arc at the centre of a circle is twice the angle subtended by the arc at any point on the circumference.
 - d. The angle in a semicircle is a right angle.
 - e. Angles in the same segment are equal.
 - f. The opposite angles in a cyclic quadrilateral add to 180°.
 - g. The angle between the tangent and chord at the point of contact is equal to the angle in the alternate segment.

AM4. Trigonometry

- AM4.1 The sine and cosine rules, and the area of a triangle in the form $\frac{1}{2}ab\sin C$. The sine rule includes an understanding of the 'ambiguous' case (angle–side–side). Problems might be set in 2 or 3 dimensions.
- AM4.2 Radian measure, including use for arc length and area of sector and segment.
- AM4.3 The values of sine, cosine and tangent for the angles: 0°, 30°, 45°, 60°, 90°.
- AM4.4 The sine, cosine and tangent functions; their graphs, symmetries, and periodicity.
- AM4.5 Knowledge and use of the equations:

a.
$$\tan \theta = \frac{\sin \theta}{\cos \theta}$$

b. $\sin^2 \theta + \cos^2 \theta =$

1

AM4.6 Solution of simple trigonometric equations in a given interval (this may involve the use of the identities in 4.5).

For example:
$$\tan \theta = -\frac{1}{\sqrt{3}}$$
 for $-\pi < x < \pi$ $\sin^2(2x + \frac{\pi}{3}) = \frac{1}{2}$ for $-2\pi < x < 2\pi$
 $12\cos^2 x + 6\sin x - 10 = 2$ for $0^\circ < x < 360^\circ$

AM5. Exponentials and logarithms

AM5.1 $y = a^x$ and its graph, for simple positive values of *a*.

AM5.2 Laws of logarithms:

a.
$$a^{b} = c \iff b = \log_{a} c$$

b. $\log_{a} x + \log_{a} y = \log_{a} (xy)$
c. $\log_{a} x - \log_{a} y = \log_{a} \left(\frac{x}{y}\right)$
d. $k \log_{a} x = \log_{a} (x^{k})$

including the special cases:

e.
$$\log_a \left(\frac{1}{x}\right) = -\log_a x$$

f. $\log_a a = 1$

Questions requiring knowledge of the change of base formula will not be set.

AM5.3 The solution of equations of the form $a^x = b$, and equations which can be reduced to this form, including those that need prior algebraic manipulation.

For example: $3^{2x} = 4$ and $25^{x} - 3 \times 5^{x} + 2 = 0$

AM6. Differentiation

- AM6.1 The derivative of f(x) as the gradient of the tangent to the graph y = f(x) at a point.
 - a. Interpretation of a derivative as a rate of change.
 - b. Second-order derivatives.

c. Knowledge of notation:
$$\frac{dy}{dx}$$
, $\frac{d^2y}{dx^2}$, $f'(x)$, and $f''(x)$

Differentiation from first principles is excluded.

AM6.2 Differentiation of x^n for rational n, and related sums and differences. This might require some simplification before differentiating.

For example, the ability to differentiate an expression such as $\frac{(3x+2)^2}{x^{\frac{1}{2}}}$

AM6.3 Applications of differentiation to gradients, tangents, normals, stationary points (maxima and minima only), increasing functions $[f'(x) \ge 0]$ and decreasing functions $[f'(x) \le 0]$. Points of inflexion will not be examined, although a qualitative understanding of points of inflexion in the curves of simple polynomial functions is expected.

AM7. Integration

- AM7.1 Definite integration as related to the 'area between a curve and an axis'. The difference between finding a definite integral and finding the area between a curve and an axis is expected to be understood.
- AM7.2 Finding definite and indefinite integrals of x^n for *n* rational, $n \neq 1$, and related sums and differences, including expressions which require simplification prior to integrating.

For example:
$$\int (x+2)^2 dx$$
 and $\int \frac{(3x-5)^2}{x^{\frac{1}{2}}} dx$

AM7.3 An understanding of the Fundamental Theorem of Calculus and its significance to integration. Simple examples of its use may be required in the forms:

a.
$$\int_{a}^{b} f(x) dx = F(b) - F(a), \text{ where } F'(x) = f(x)$$

b.
$$\frac{d}{dx} \int_{a}^{x} f(x) dx = f(x)$$

AM7.4 Combining integrals with either equal or contiguous ranges.

For example:
$$\int_{2}^{5} f(x) dx + \int_{2}^{5} g(x) dx = \int_{2}^{5} [f(x) + g(x)] dx$$

 $\int_{2}^{4} f(x) dx + \int_{4}^{3} f(x) dx = \int_{2}^{3} f(x) dx$

- AM7.5 Approximation of the area under a curve using the trapezium rule; determination of whether this constitutes an overestimate or an underestimate.
- AM7.6 Solving differential equations of the form $\frac{dy}{dx} = f(x)$

AM8. Graphs of functions

- AM8.1 Recognise and be able to sketch the graphs of common functions that appear in this specification: these include lines, quadratics, cubics, trigonometric functions, logarithmic functions, exponential functions, square roots, and the modulus function.
- AM8.2 Knowledge of the effect of simple transformations on the graph of y = f(x) with positive or negative value of *a* as represented by:
 - a. y = af(x)
 - b. y = f(x) + a
 - c. y = f(x + a)
 - d. y = f(ax)

Compositions of these transformations.

- AM8.3 Understand how altering the values of *m* and *c* affects the graph of y = mx + c
- AM8.4 Understand how altering the values of *a*, *b* and *c* in $y = a(x+b)^2 + c$ affects the corresponding graph.

- AM8.5 Use differentiation to help determine the shape of the graph of a given function, including:
 - a. finding stationary points (excluding inflexions)
 - b. when the graph is increasing or decreasing
- AM8.6 Use algebraic techniques to determine where the graph of a function intersects the coordinate axes; appreciate the possible numbers of real roots that a general polynomial can possess.
- AM8.7 Geometric interpretation of algebraic solutions of equations; relationship between the intersections of two graphs and the solutions of the corresponding simultaneous equations.

ADVANCED PHYSICS

AP1. Forces and equilibrium

- AP1.1 Understand the nature of scalars and vectors:
 - a. Examples include velocity, speed, mass, momentum, force, weight, acceleration, displacement and distance.
 - b. Know and be able to interpret vector notation.
- AP1.2 Components and resultants of vectors:
 - a. Be able to resolve a vector into two components at right angles to each other by drawing and by calculation.
 - b. Find the resultant of two coplanar vectors at any angle to each other by drawing.
 - c. Find the resultant of two coplanar vectors at right angles to each other by calculation.
- AP1.3 Moments:
 - a. Understand moment defined as force \times perpendicular distance from the point to the line of action of the force.
 - b. Be able to calculate the moment of a force about a point (2 dimensions only).
 - c. Know and be able to apply the principle of moments.
- AP1.4 Understand the use of normal and frictional components of contact forces between two surfaces. The distinction between static and dynamic friction is not included.
- AP1.5 Understand and use the condition for a particle to be in equilibrium in simple situations. Equilibrium may involve a stationary particle or one moving at constant velocity.
- AP1.6 Understand and use the terms *smooth* and *rough*.
- AP1.7 Understand and be able to apply the concept of centre of gravity (centre of mass):
 - a. Understand that the weight of a body acts through its centre of gravity.
 - b. Identify the position of the centre of gravity of simple planar bodies using symmetry.
- AP1.8 Solve problems involving equilibrium of rigid bodies under coplanar forces (zero resultant force and zero resultant moment):
 - a. These problems could involve an object on an inclined plane, with or without friction.
 - b. Understand and apply the representation of forces using a triangle of forces.

AP2. Kinematics

- AP2.1 Understand graphical methods involving distance, displacement, speed, velocity, acceleration and time.
- AP2.2 Use graphical representation of 1-dimensional motion to make various deductions (for example, find the displacement from a velocity–time graph).
- AP2.3 Solve questions involving the equations of motion:

a.
$$v = u + at$$

b. $s = ut + \frac{1}{2}at^{2}$
c. $s = \frac{(u+v)t}{2}$
d. $v^{2} = u^{2} + 2as$

AP2.4 Know and be able to apply the equation: $power = force \times velocity$

AP3. Newton's laws

- AP3.1 Apply Newton's laws to linear motion of point masses moving under the action of forces, including friction and drag (the resistive force experienced by an object travelling through a fluid).
 - a. Understand that drag force increases with speed.
 - b. Understand and apply the explanation of terminal velocity in terms of forces acting.
- AP3.2 Model a body moving vertically, or on an inclined plane, with constant acceleration.
- AP3.3 Solve problems involving projectile motion as the independent effect of motion in horizontal and vertical directions in a uniform gravitational field.
 - a. Problems will be solvable using the equations of motion.
 - b. Be able to consider qualitatively the effect of air resistance on projectile motion.
- AP3.4 Solve simple problems involving two bodies connected by a light inextensible string or rod.
 - a. For example, two bodies connected by a string over a light smooth pulley or a car towing a caravan.
 - b. Interpret and use free body diagrams.

AP4. Momentum

- AP4.1 Understand and use the definition of linear momentum.
- AP4.2 Understand and use the principle of conservation of momentum in 1-dimensional situations, including coalescence involving elastic collisions (where there is no loss of kinetic energy) and inelastic collisions (where there is a loss of kinetic energy).
- AP4.3 Understand how to relate conservation of momentum to Newton's laws of motion. Know and be able to apply the equation: force = rate of change of momentum
- AP4.4 Understand and be able to apply the impulse of a force: impulse = $F\Delta t$

AP5. Energy

AP5.1 Understand and use the concepts of:

gravitational potential energy, $\Delta E_{p} = mg\Delta h$

kinetic energy, $E_{\rm k} = \frac{1}{2}mv^2$

- a. Be able to apply the quantitative and qualitative use of energy conservation to examples involving gravitational potential energy, kinetic energy, and work done against resistive forces.
- b. Understand and apply the principle of conservation of energy.
- AP5.2 Know and be able to apply the equation:

power = rate of doing work = rate of energy transfer,
$$P = \frac{\Delta W}{\Delta t}$$

AP5.3 Know and be able to apply the equation:

efficiency =
$$\frac{\text{useful energy transfer}}{\text{total energy input}} \times 100\%$$

AP6. Materials

AP6.1 Know and be able to apply the equation: density = $\frac{\text{mass}}{\text{volume}}$

AP6.2 Know and be able to apply the equation: pressure $=\frac{\text{normal force}}{\text{area}}$

- AP6.3 Understand and be able to use the concepts of tensile and compressive deformation.
- AP6.4 Know and be able to describe the behaviour of springs in terms of load, extension and elastic limit.
- AP6.5 Know and be able to apply Hooke's law (force is proportional to extension):
 - a. Know and be able to apply the equation:

spring constant = force per unit extension

b. Understand graphical methods involving force and extension.

- AP6.6 Understand and be able to use the terms *stress*, *strain* and *ultimate tensile strength*.
- AP6.7 Recall and be able to use the equation: Young modulus = $\frac{\text{stress}}{\text{strain}}$

where stress = $\frac{\text{force}}{\text{cross - sectional area}}$ and strain = $\frac{\text{extension}}{\text{unstretched length}}$

- AP6.8 Recall and be able to use the concept of strain energy:
 - a. as the area under the force-extension graph
 - b. recall and be able to use the equation: strain energy $=\frac{1}{2}Fx = \frac{1}{2}kx^2$
- AP6.9 Understand and be able to use the concepts of elastic and plastic deformation.

AP7. Waves

- AP7.1 Know and be able to describe wave motion as illustrated by vibration in ropes, springs and ripple tanks.
- AP7.2 Know and understand the terms *displacement*, *amplitude*, *wavelength*, *frequency*, *period*, *speed*, *path difference* and *phase difference*.
- AP7.3 Recall and be able to use the equation: frequency = $\frac{1}{\text{period}}$
- AP7.4 Recall and be able to use the equation: speed = frequency × wavelength
- AP7.5 Understand and be able to compare transverse and longitudinal waves.
 - a. Understand and be able to interpret graphical representations of transverse and longitudinal waves.
- AP7.6 Understand and be able to use the principle of superposition.
- AP7.7 Understand and be able to describe the formation of stationary waves using a graphical method.
- AP7.8 Be able to identify nodes and antinodes.
 - a. Know and understand that the distance between adjacent nodes, or between adjacent antinodes, is equal to half a wavelength.
 - b. Know and understand whether a node or an antinode is formed at the end of a stationary wave in closed and open pipes and in stretched strings.
- AP7.9 Understand and be able to use the concepts of reflection and refraction of waves.
- AP7.10 Recall and be able to use the equations: refractive index, $n = \frac{v_1}{v_2} = \frac{\sin \theta_1}{\sin \theta_2}$
- AP7.11 Understand and be able to use the concepts of total internal reflection and critical angle (*C*).

a. Recall and be able to use the equation: $n = \frac{1}{\sin C}$

AP8. Electricity

- AP8.1 Recall and be able to use the equation: $charge = current \times time$
- Recall and be able to use the equation: potential difference, $pd = \frac{work \text{ done}}{r}$ AP8.2

charge

- AP8.3 Know and be able to apply Ohm's law.
- AP8.4 Recall and be able to use the equation: V = IR
- AP8.5 Recall and be able to use the equations:

a. *P* = *VI* b. $P = I^2 R$ c. $P = \frac{V^2}{P}$

- AP8.6 Understand and be able to interpret the V–I characteristics of an ohmic resistor, a filament lamp and a semi-conductor diode.
- AP8.7 Know the behaviour of LDRs and NTC thermistors.
- AP8.8 lenath
- AP8.9 Recall and be able to use standard circuit symbols.
- Draw and be able to interpret circuit diagrams. AP8.10
- AP8.11 Understand electromotive force (emf) as the work done in driving unit charge around a complete circuit.
 - a. Distinguish between emf and pd in terms of energy considerations.
 - b. Understand internal resistance and its effect on the terminal pd of a supply.
- AP8.12 Recall and be able to apply Kirchhoff's laws:
 - a. Understand Kirchhoff's first law in terms of conservation of charge.
 - b. Understand Kirchhoff's second law in terms of conservation of energy.
 - c. Be able to apply Kirchhoff's laws to circuit problems.
- AP8.13 Understand and be able to apply formulae for combined resistance of two (or more) resistors:
 - a. in series
 - b. in parallel
- AP8.14 Understand the principle of a potential divider circuit, including the equations:

a.
$$\frac{V_{\text{out}}}{V_{\text{in}}} = \frac{R_1}{R_1 + R_2}$$

b. $\frac{V_1}{V_2} = \frac{R_1}{R_2}$

APPENDIX 2: EXAMPLE QUESTIONS

In the following questions, the correct answer has been underlined.

Section 1 Part A: Mathematics and Physics

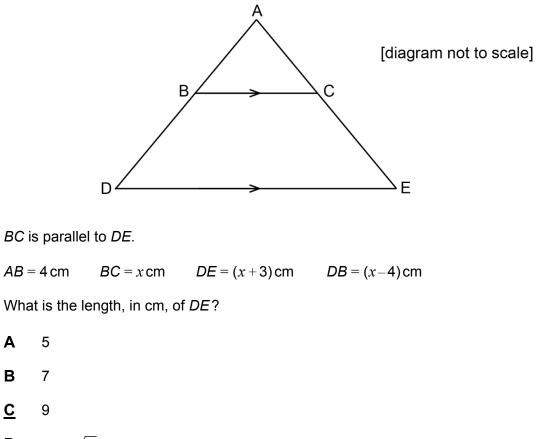
A ball is thrown vertically upwards and leaves the thrower's hand with a speed of 12 m s^{-1} . It can be assumed that all of the initial kinetic energy of the ball has been converted into gravitational potential energy when the ball reaches its highest point.

To what height does the ball rise?

(gravitational field strength = $10 \,\mathrm{N}\,\mathrm{kg}^{-1}$)

- <u>A</u> 7.2 m
- **B** 14.4 m
- **C** 24 m
- **D** 60 m
- **E** 120 m

A shape is formed by drawing a triangle *ABC* inside the triangle *ADE*.



- **D** $4+2\sqrt{7}$
- **E** 7+2 $\sqrt{7}$

Section 1 Part B: Advanced Mathematics and Advanced Physics


A particle of weight 5.0 N is held in position by two light ropes.

One of the ropes makes an angle of 60° with the upward vertical, the other is horizontal.

What is the tension in the horizontal rope?

- <u>A</u> 5.0√3 N
- **B** 1.25√3 N
- **C** 10√3 N
- **D** 10 N
- **E** 5N

What is the smallest possible value of $\int_0^1 (x-a)^2 dx$ as *a* varies?



Section 2

A seismic wave causes the surface of the Earth to vibrate. The vibration at a building some distance from the epicentre of the earthquake has a period of 2.0 s.

A second building is 1.0 km farther from the epicentre. The vibration at the second building is

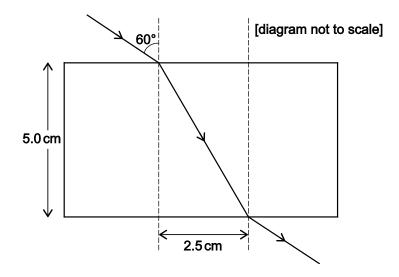
 $\frac{\pi}{3}$ radians out of phase with that at the first building.

What is the speed of the wave?

(Assume that the wavelength is greater than the separation of the buildings.)

A
$$\frac{1.5}{\pi}$$
 km s⁻¹
B $\frac{3.0}{\pi}$ km s⁻¹
C 1.5 km s⁻¹
D $\frac{6.0}{\pi}$ km s⁻¹
E 3.0 km s⁻¹
F $\frac{12.0}{\pi}$ km s⁻¹
G 6.0 km s⁻¹
H 12 km s⁻¹

A ray of light in air strikes the surface of a rectangular transparent block at an angle of 60° to the normal. The ray passes through the block and exits from the far side as shown. The width of the block is 5.0 cm and the distance between the normal at the point of entry to the block and the normal at the point of exit from the block is 2.5 cm.



What is the refractive index of the block?

- $A \qquad \frac{2}{\sqrt{15}}$ $B \qquad \frac{1}{\sqrt{3}}$ $C \qquad \frac{1}{\sqrt{2}}$ $D \qquad \frac{2}{\sqrt{5}}$ $E \qquad \frac{\sqrt{5}}{2}$ $F \qquad \sqrt{2}$ $G \qquad \sqrt{3}$
- $\underline{\mathbf{H}} = \frac{\sqrt{15}}{2}$

We are Cambridge Assessment Admissions Testing, part of the University of Cambridge. Our range of research-based admissions tests connect universities, governments and employers to the most suitable applicants from around the world.

Cambridge Assessment Admissions Testing The Triangle Building Shaftesbury Road Cambridge CB2 8EA United Kingdom

Admissions tests support: admissionstesting.org/help

